Issued June 2023 • Index No. ED/5.8





WIRELESS

INTERFACE CONTROL

### **Heavy Industrial** Applications

Cross-country pipeline Process pipe welding

## Quick **Specs**

### **Processes**

Stick (SMAW) MIG (GMAW)\* Flux-cored (FCAW)\* RMD®\*\* Pulsed MIG (GMAW-P)\*\* DC TIG (GTAW) Air carbon arc (CAC-A) Rated: 1/4-inch (6.4 mm) carbons Air plasma cutting and gouging with optional Spectrum<sup>®</sup> models

#### **Output Range DC** stick 20-400 A MIG/flux-cored 14-40 V DC TIG 20-400 A

### Auxiliary Output Rated at 104°F (40°C)

12,000 watts peak, 10,000 watts continuous

\*With wire feeder. \*\*With ArcReach Smart Feeder.

### Designed for the transmission pipeline welder.

The Big Blue 400 PipePro offers superior downhill stick arc characteristics, as well as MIG/flux-cored capabilities, to meet high-strength steel requirements for the most demanding pipeline jobs.

### Heavy-duty low-speed T4F

industrial diesel engines designed to operate over 10,000 hours before the first basic overhaul. Backed by worldwide support and service.

## MITSUBISHI ENGINE Mitsubishi S4L2 four-cylinder diesel.



CATERPILLAR C1.5T turbo-charged three-cylinder diesel.



**Optimized arc** control for stick welding applications. See page 2.

# ArcReach

Parameter control at the wire feeder or pendant without needing a control cord. See page 2.



Also available with stainless steel enclosure. See page 8.





Full control of your machine in the palm of your hand. Wireless interface control is standard on all models. See page 3.



**Durable and** built to last in harsh industrial environments.



Processes optimized for pipe welding.



Compact size is perfect for mobile welding rigs.



Engine-driven welder is warrantied for three years, parts and labor. Engine is warrantied separately by the engine manufacturer.



### Miller Electric Mfg. LLC

An ITW Welding Company 1635 West Spencer Street P.O. Box 1079 Appleton, WI 54912-1079 USA

### **Equipment Sales US and Canada**

Phone: 866-931-9730 FAX: 800-637-2315 International Phone: 920-735-4554 International FAX: 920-735-4125





# **Big Blue**<sup>®</sup> 400 PipePro<sup>®</sup> Features and Controls

Digital meters with SunVision<sup>™</sup> technology enable welding parameters to be viewed with greater clarity than analog meters at virtually any angle. Meters can be seen clearly even in direct sunlight.

#### Meters display

- · Process settings for guick and easy setup
- Preset and actual amperage

Simple-to-set controls

require no elaborate procedure just select process and weld.

10,000 watts of pure auxiliary power.

Plug in an extra Miller<sup>®</sup> inverter-based power source for a second welding arc.

Industrial USB port. Quickly upload the latest software and download machine log files.



**56.7**℃ RATED

Miller engine drives are tested to perform in high-temperature climates, even at the highest recorded temperature on earth - 56.7°C\*. They are designed to excel in extreme heat by optimizing engine cooling, reducing harmful environmental effects.

\*According to the World Meteorological **Organization Global Weather & Climate Extremes** Archive (https://wmo.asu.edu/content/worldhighest-temperature)



Standard features include wireless interface control, adjustable Hot Start,<sup>™</sup> automatic idle, thermal overload protection, 120-volt block heater, Dynamic DIG,<sup>™</sup> engine coolant temperature gauge and lift-off service door.

SOFT STIF

Arc control allows arc characteristics to be adjusted in stick and wire processes. In stick modes, unlock the benefits of Dynamic DIG, which gives welders the fine-tuning they need to overcome issues related to fitup and inconsistencies in the pipe.

Standard 14-pin receptacle with Auto-Remote Sense<sup>™</sup> for simple connection of remote controls and wire feeders.

Low OCV stick (VRD), when enabled, reduces the open-circuit voltage to 30 volts when the welding power source is not in use, increasing operator safety without compromising arc starts.



LINE-X<sup>®</sup> top cover is workbench

tough and provides superior impact, corrosion and abrasion protection.

Thermal overload protection prevents machine damage if the duty cycle is exceeded or airflow is blocked.

Quiet operation. Improves jobsite communication.

Optional stainless steel enclosure. Enhances durability and adds to the look and resale value of the machine.

# **Big Blue® 400 PipePro® Technologies**

### Dynamic DIG<sup>™</sup> technology



Ultra-adaptive arc control. Unlike conventional DIG that provides a preset amount of short-clearing current, Miller-exclusive Dynamic DIG technology works on a time-based algorithm to optimize metal

deposition. Dynamic DIG provides independent control of the fluidity of the weld puddle (arc control) and the drive of the arc (DIG range). This delivers a tailorable and user-friendly arc to match the application, material, fit-up and welder technique.

### ArcReach® technology



Parameter control at the wire feeder or pendant without needing a control cord. An ArcReach system allows you to change weld settings from your

ArcReach feeder or stick/TIG remote, saving a trip to the power supply. ArcReach technology uses the existing weld cable to communicate welding control information between the feeder or stick/TIG remote and the power source. This technology eliminates the need for control cords, and their associated problems and costs.

ArcReach-equipped power sources work with non-ArcReach accessories; however the ArcReach benefit is only realized with the complete ArcReach system. This includes an ArcReach-equipped machine and one or more of the following accessories:

- ArcReach SuitCase feeder
- ArcReach Smart Feeder
- ArcReach Stick/TIG Remote

See pages 6 and 7 for more information.



# **Big Blue® 400 PipePro® Technologies**

### Wireless interface control



Elevate your performance. Now get full control of your Big Blue 400 PipePro in the palm of your hand.

Delivering full weld process and parameter control, customizable presets and engine start/stop, wireless interface control eliminates the need to go back to your machine or climb into the truck to make adjustments maximizing efficiency and saving you money on fuel.



**Remote process and parameter changes.** With wireless interface control, you can remotely make changes to critical processes and arc control parameters between passes or weld joints from wherever you are on the jobsite.

**Programmable weld settings.** You can also customize and save up to four different weld programs with the push of a button, saving you time, effort and adding consistency to your setup between welds.

#### **VIEW STATUS**

View engine status, fuel level, and battery charge level of remote.

SELECT PROCESSES View and select between all available processes.

CONTACTOR ON/OFF

ENGINE ON/OFF

Wireless interface control is factory installed on all Big Blue 400 PipePro machines.

### **CUSTOM PROGRAMS**

Save custom presets in up to four programs and easily switch between pre-programmed settings.

#### FINE-TUNE ARC

Quickly adjust and save fine weld settings such as arc control, DIG range, inductance, and Auto-Stop™.

### AMP/VOLT ADJUST

Adjust amperage or voltage, by increments or percentage, while welding.

# **Big Blue<sup>®</sup> 400 PipePro<sup>®</sup> Benefits**

### **Optimized processes for pipeline welding**



Tailor your arc and increase deposition rates with welding processes and technologies optimized for pipe welding. Dynamic DIG offers ultimate flexibility in arc characteristic and penetration control. Advanced processes, available with the ArcReach<sup>®</sup> Smart Feeder, help operators improve quality and productivity on the right of way.

### Easily update technology



With the industrial USB port, you can easily upload the latest software and download machine log files to retrieve in-depth information from your machine such as diagnostics and statistics.

Visit MillerWelds.com/support to download the latest software updates.

### Built for the welding rig



The Big Blue 400 PipePro is the smallest, lightest and most powerful welder in it's class. This means less wear and tear on the truck chassis, more room and capacity

for equipment, and greater visibility out the rear window of the truck. The LINE-X<sup>®</sup> top cover and optional stainless steel enclosure provides additional durability for tough environments.

### **Jobsite safety**



Reduce the need to walk back to or climb into the truck bed to make process and parameter changes, or turn your machine on/off. ArcReach® technology provides parameter control at the wire feeder or stick/TIG remote and wireless interface control provides full front panel control in the palm of your hand, so you can lower the risk of encountering potential jobsite hazards.



# Specifications (Subject to change without notice.)



Weld Mode/ Process	Weld Output Range	Weld Output Rated at 100% Duty Cycle at 104°F (40°C)	Max. Open- Circuit Voltage	Auxiliary Power Output Rated at 104°F (40°C)**	Sound Levels at Rated Output, 23 ft. (7 m)	Dimensions	Net Weight (without fuel)***
CC/DC (TIG)	20-400 A	300 A at 32 VDC 350 A at 27 VDC	85 VDC 30 VDC*	12,000 watts peak 10,000 watts continuous	CAT Idle: 65 dB (90 Lwa)	H: 32 in. (813 mm)	<b>CAT</b> 1,038 lb. (471 kg)
CC/DC (Stick)	20-400 A	400 A at 24 VDC		1-phase, 84/42 A, 120/240 VAC, 60 Hz	Weld: 71.2 dB (96 Lwa) Mitsubishi Idle: 68.7 dB (93 Lwa) Weld: 72.1 dB (97 Lwa)	W: 26.25 in. (667 mm) D: 56 in. (1,422 mm)	<b>Mitsubishi</b> 993 lb. (450 kg)
CV/DC (FCAW/MIG)	14-40 V						

\*Sense voltage for Lift-Arc™ TIG and stick with VRD on.

\*\*Will operate either 60 Hz or 50/60 Hz power tools, lights, etc.

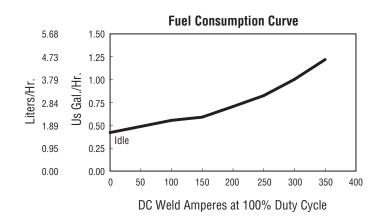
\*\*\*Additional 82 lb. (37 kg) when fuel tank is full.

Certified by Canadian Standards Association to both the Canadian and U.S. Standards. Meets NEMA and IEC output ratings.

### Engine Specifications (Engines warrantied separately by the engine manufacturer.)

Engine Brand	Features	НР	Туре	Engine Speeds	Capacities	Automatic Engine Shutdown
Caterpillar C1.5T	EPA Tier 4 Final compliant, includes 120 V block heater	24.7	Turbo-charged three-cylinder, liquid-cooled industrial diesel	ldle: 1,500 rpm Weld: 1,800 rpm	Fuel: 11.5 gal. (43.5 L) Oil: 5.9 qt. (5.6 L) Coolant: 6 qt. (5.7 L)	Low oil pressure, high coolant temperature, low fuel level
Mitsubishi S4L2			Four-cylinder, liquid-cooled industrial diesel		Fuel: 11.5 gal. (43.5 L) Oil: 5.8 qt. (5.5 L) Coolant: 10 qt. (9.5 L)	

# **Performance Data**



### Simultaneous Welding and Power

Weld Amperes	Total Aux. Power Available (Watts)
25 A	10,000
75 A	10,000
125 A	10,000
175 A	9,000
225 A	7,500
300 A	4,500
350 A	1,000



# **Function Guide**

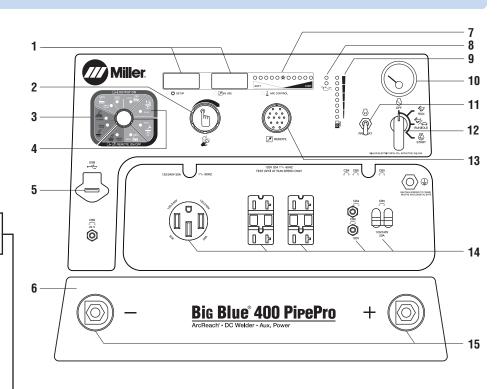
- 1. Self-calibrating digital weld meters with fault code indication display preset or actual weld parameters.
- Pushbutton main control knob used for adjusting amperage/voltage, adjusting arc control, and accessing the service menu.
- 3. LED process indicator. Front panel process selections are illuminated with an LED that identifies the active process. This enables the selected weld process to be seen at a distance from the power source.

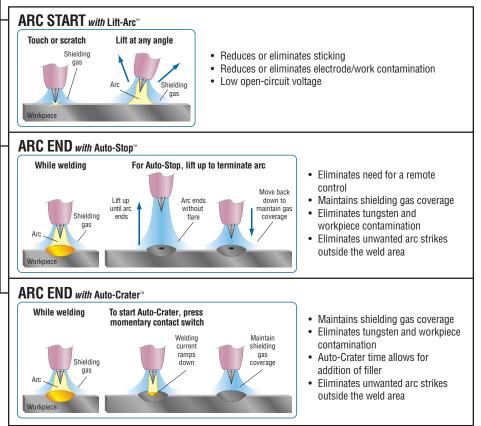
# 4. Lift-Arc<sup>™</sup> TIG with Auto-Stop<sup>™</sup> and Auto-Crater:<sup>™</sup>

- USB port allows software updates from a USB drive. A summary file of recorded data from the unit will be saved to a USB drive that is inserted.
- 6. Weatherproof Lexan<sup>®</sup> nameplate is super durable and resists cracking and fading.
- 7. Adjustable fine arc settings adjusts arc control when in stick processes or inductance when in CV/wire processes to change the weld puddle fluidity. In TIG, Auto-Stop adjusts the arc length at which the arc will terminate. The fine settings assist the operator to get a more tailored arc for their application.
- 8. Maintenance interval reminder. Yellow and red indicator lights let an operator know when the machine is approaching and finally in need of routine maintenance.
- **9. Fuel indicator gauge.** Low fuel shutdown shuts engine off prior to running out of fuel to prevent loss of fuel in the system, and make restarts easy.
- Engine coolant temperature gauge displays coolant temperature. Engine stops if temperature exceeds 230°F (110°C).
- 11. Glow plugs assist in cold weather starting.
- Engine control switch is used to start the engine and then select between auto idle and high speed lock.
- 13. Standard 14-pin receptacle for simple connection of remote controls and wire feeders. Includes Auto Remote Sense™ which automatically switches from panel to remote amperage/voltage (A/V) control with remote connected. Eliminates confusion of a panel/remote switch.
- 14. 50 A, 120/240 V receptacle and 20 A, 120 V GFCI receptacles with circuit breakers

Note: For matching 240 V plug, order 119172.

15. Weld output terminals







# **Genuine Miller® Accessories**



Wireless Interface Control Replacement Kit 288137 Field Replacement kit for wireless interface control machines. NOT compatible with machines that are not equipped with

wireless interface control. Includes replacement remote, magnetic lanyard, USB charger, 110-volt adapter, and two screen protectors.

# Wireless Interface Control Protective Covers 287594 Field

Five-pack of screen protectors for wireless interface control remote.



Full KVA Adapter Cord 300517 Field NEMA 14-50P to NEMA 6-50R. Adapts engine drive 120/240 V plug to common Millermatic<sup>®</sup> and Spectrum<sup>®</sup> 240 V plug.



Full KVA Plug Kit 119172 Field 120/240 V, 50 A plug (NEMA 14-50P) to fit full KVA receptacle.

**Engine Filter Kits** Field **274427** For CAT Turbo **252782** For Mitsubishi Includes all filters required for proper engine maintenance. Oil filter, primary and secondary fuel filter, and primary air filter.



#### Spark Arrestor (Muffler) Kit 300585 Field Prevents particles from leaving the muffler that could potentially start a fire. Mandatory when

operating on California grasslands, brush, or forest-covered land, and in all national forests. For other areas, check your state and local laws. Meets U.S. Forest Service Standard 5100-1B.



#### FA-1D Lockable Flame Arrestor Fuel Cap 043947 Field Fuel cap can be padlocked to prevent vandalism. A built-in flame arrestor prevents flames or sparks from entering the fuel tank.

**Remote Output Panel Kit 951850** Field If your engine-driven welder is mounted on a truck, easily locate the outputs at the point of use with the auxiliary power and weld output remote panel. See literature AY/20.5.



**Protective Cover 195301** Field Blue water-resistant cover with Miller logo resists stains and mildew, and protects the finish of your welder.

### **MIG/Flux-cored Welding**



ArcReach<sup>®</sup> SuitCase<sup>®</sup> 8 951726001 With Bernard<sup>®</sup> BTB Gun 300 A 951727 With Bernard<sup>®</sup> S-Gun<sup>™</sup> 951728 With Bernard<sup>®</sup> Dura-Flux<sup>™</sup> gun

ArcReach<sup>®</sup> SuitCase<sup>®</sup> 12 951729001 With Bernard<sup>®</sup> BTB Gun 300 A 951730 With Bernard<sup>®</sup> S-Gun<sup>™</sup> 951731 With Bernard<sup>®</sup> Dura-Flux<sup>™</sup> gun

ArcReach<sup>®</sup> SuitCase<sup>®</sup> 12 Heavy Duty

**301604** Feeder only — for 3/32-inch cored wire Portable feeder designed to run off of arc voltage. When paired with an ArcReach power source, provides remote control of the power source without a control cord — saving time and money. See literature M/6.55.



**ArcReach<sup>®</sup> Smart Feeder 951733** For use with ArcReach models only (see page 3

for more information). Includes drive rolls and Bernard<sup>®</sup> PipeWorx 300-15 MIG gun. For MIG, FCAW, and advanced RMD<sup>®</sup> and pulse processes. See literature M/6.55.



SuitCase® 12RC Wire Feeder 951580001 Lightweight and flexible enough to run wires up to .062-inch diameter. Includes remote voltage control, drive roll kit and Bernard® BTB Gun 300 A. See literature M/6.5.

### MIG (GMAW)/Flux-cored (FCAW) Guns

See Bernard<sup>®</sup> literature SP-BTB for BTB air-cooled MIG guns, and SP-DF for Dura-Flux<sup>™</sup> self-shielded flux-cored guns.



### Spoolmatic<sup>®</sup> 30A Spool Gun 130831

Air-cooled, 200-amp, one-pound spool gun for aluminum and stainless MIG. See literature M/1.73. Requires WC-24 Control **137549**.

### XR<sup>™</sup> Wire Feeders and Guns

Push-pull system designed to handle difficultto-feed soft alloy wires such as aluminum. See literature M/1.7 through M/1.74.

### TIG (GTAW) Welding

The Dynasty 210 power sources can be run off the engine drive's auxiliary power to provide two arcs with only one engine.



#### **Dynasty® 210 Series** For portable AC/DC TIG. See literature AD/4.81.

## **Multiple Operator Welding**

The XMT 350 FieldPro and CST 280 power sources can be run off the engine drive's auxiliary power to provide two arcs with only one engine.



XMT<sup>®</sup> 350 FieldPro<sup>™</sup> See literature DC/18.96.



**CST™ 282** See literature DC/29.6.



# Genuine Miller<sup>®</sup> Accessories (Continued)

### Plasma Cutting



Spectrum 375 X-TREME and 625 X-TREME shown.

Spectrum<sup>®</sup> 375 X-TREME<sup>™</sup> 907529 See literature PC/9.2. Spectrum<sup>®</sup> 625 X-TREME<sup>™</sup> 907579 See literature PC/9.6. Spectrum<sup>®</sup> 875 907583 See literature PC/9.8.

The Spectrum 375 X-TREME and 625 X-TREME come complete with protective X-CASE™ (not shown).

### Stick/TIG Remote Controls



ArcReach® Stick/TIG Remote 301325 When paired with an ArcReach power source, provides remote control of the power source without a control cord - saving time

and money. See literature AY/14.5.



### RMS-14 On/Off Control 187208

Momentary-contact switch for contactor control. Rubber-covered pushbutton dome switch ideal for repetitive on-off applications. Includes 26.5-foot (8 m) cord and 14-pin plug.



#### **RCC-14 Remote Contactor and Current Control** 151086

East/west rotary-motion fingertip control attaches to TIG torch using two hook-and-loop fasteners. Includes 26.5-foot (8 m) cord and 14-pin plug.

#### **Extension Cables for 14-Pin Remote Controls** or 24 VAC Wire Feeders

242208025 25 ft. (7.6 m) 242208050 50 ft. (15.2 m) 242208080 80 ft. (24.4 m)

# Trailers and Hitches (Note: Trailers are shipped unassembled.)



#### HWY-Mid Frame Trailer 301438

1,424-pound (646 kg) capacity highway trailer with welded steel tubing frame, heavy-duty axle with roller bearing hubs and leaf-spring suspension. Includes jack stand, fenders, lights, and dual hitch with 2-inch (50 mm) ball hitch and 3-inch (76 mm) lunette eye.

Trailer Specifications (Subject to change without notice.)

### Dual Hitch 301441

Combination 2-inch (50 mm) ball hitch and 3-inch (76 mm) lunette eye in one reversible assembly.



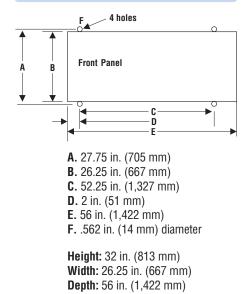
# Provides an area to conveniently wrap weld cables and extension cords.

Cable Tree 043826

2-In-1 Document/ **Fire Extinguisher Holder** 301236 Stores documents and holds a 5-pound fire extinguisher.

Note: Holder shown mounted on trailer. Fire extinguisher not included.

# **Mounting Specifications**



#### **Track (Center Standard Tires Gross Axle Gross Vehicle** Height Net Road to center of (Standard rating Net Clearance Weight Rating Weight Rating of Bed or P-size rating) Model Payload tires) Dimensions Weight HWY-Mid 1,605 lb. 1,424 lb. 1,424 lb. 19.5 in. 8 in. 46 in. ST175/80D-13 Length: 101 in. (2,565 mm) 181 lb. Frame (728 kg) (646 kg) (646 kg) (495 mm) (203 mm) (1,168 mm) Load Range C Width: 55 in. (1,397 mm)\* (82 kg)

\*Width at outside of fenders.





# **Ordering Information**

Equipment and Options	Stock No.	Description	Qty.	Price
Big Blue <sup>®</sup> 400 PipePro <sup>®</sup>	907806 907806001 907805	CAT. Stainless steel with wireless interface control and ArcReach CAT. Blue with wireless interface control and ArcReach Mitsubishi. Stainless steel with wireless interface control and ArcReach		
	907805001	Mitsubishi. Blue with wireless interface control and ArcReach		
Field Accessories				
Wireless Interface Control Replacement Kit	288137	See page 6 for items included		
Wireless Interface Control Protective Covers	287594	Five-pack of screen protectors for wireless interface control remote		
Full KVA Adapter Cord	300517			
Full KVA Plug Kit	119172	120/240 V		
Engine Filter Kits	274427 252782	For CAT Turbo. Includes air, oil and fuel filters For Mitsubishi. Includes air, oil and fuel filters		
Spark Arrestor (Muffler) Kit	300585			
FA-1D Lockable Flame Arrestor Fuel Cap	043947			
Remote Output Panel Kit	951850	For truck-mounted engine-driven welders. Includes auxiliary power and weld output remote panel		
Protective Cover	195301			
MIG/Flux-cored Welding				
ArcReach <sup>®</sup> SuitCase <sup>®</sup> 8	951726001 951727	With Bernard <sup>®</sup> BTB Gun 300 A. See literature M/6.55 With Bernard <sup>®</sup> S-Gun™		
	951727	With Bernard <sup>®</sup> S-Gun With Bernard <sup>®</sup> Dura-Flux <sup>™</sup> gun		
ArcReach <sup>®</sup> SuitCase <sup>®</sup> 12	951729001	With Bernard <sup>®</sup> BTB Gun 300 A. See literature M/6.55		
	951730	With Bernard <sup>®</sup> S-Gun™		
	951731	With Bernard <sup>®</sup> Dura-Flux <sup>™</sup> gun		
ArcReach <sup>®</sup> SuitCase <sup>®</sup> 12 Heavy Duty	301604	Feeder only — for 3/32-inch cored wire		
ArcReach <sup>®</sup> Smart Feeder	951733	MIG/FCAW/RMD <sup>®</sup> /pulse feeder with Bernard <sup>®</sup> PipeWorx 300-15 MIG gun. Tweco <sup>®</sup> -style connectors. See literature M/6.55		
SuitCase <sup>®</sup> 12RC	951580001	With Bernard <sup>®</sup> BTB Gun 300 A. See literature M/6.5		
MIG (GMAW) and Flux-cored (FCAW) Guns		See Bernard <sup>®</sup> literature SP-BTB and SP-DF		
Spoolmatic <sup>®</sup> 30A Spool Gun	130831	Requires WC-24 Control. See literature M/1.73		
WC-24 Control	137549	See literature M/1.73		
XR <sup>™</sup> Wire Feeder Control and Guns		See literature M/1.7 through M/1.74		
TIG Welding		See page 6		
Multiple Operator Welding		See page 6		
Plasma Cutting		See page 7		
Stick/TIG Remote Controls				
ArcReach <sup>®</sup> Stick/TIG Remote	301325	Provides remote control of stick and TIG processes without a control cord		
RMS-14 On/Off Control	187208	Remote contactor control		
RCC-14 Remote Contactor and Current Control	151086	Fingertip control		
Extension Cables		See page 7		
Trailers and Hitches				
HWY-Mid Frame	301438	Trailer with lights, fenders and dual hitch. For highway use		
Dual Hitch	301441	Combination 2 in. (50 mm) ball hitch and 3 in. (76 mm) lunette eye in one reversible assembly		
Cable Tree	043826	Trailer-mounted cable holder		1
2-In-1 Document/Fire Extinguisher Holder	301236	Stores documents and holds a 5 lb. fire extinguisher	-	

Date:

Distributed by:

**Total Quoted Price:** 

